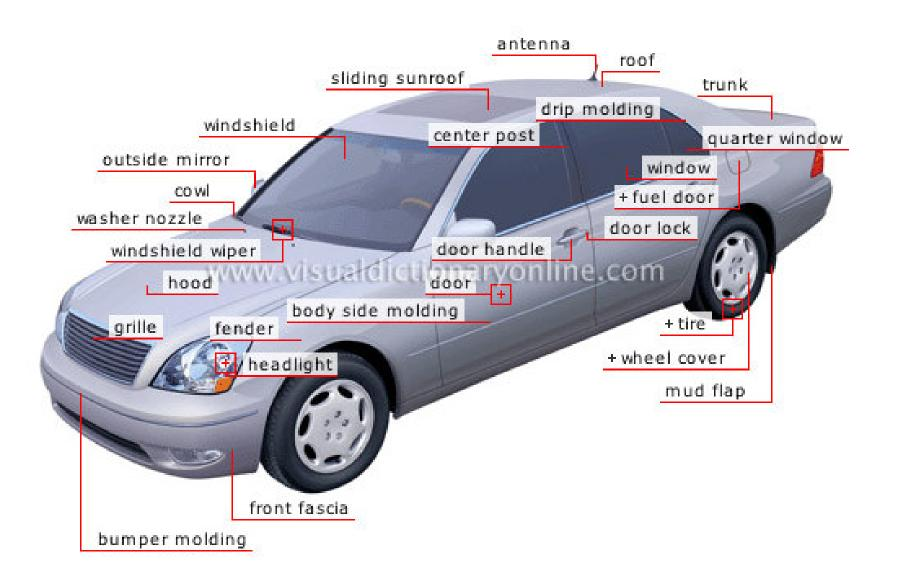
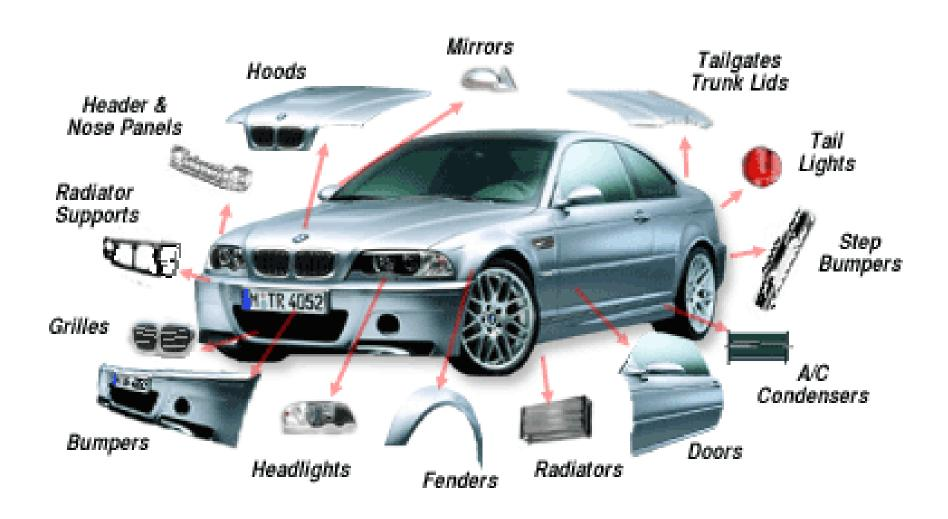
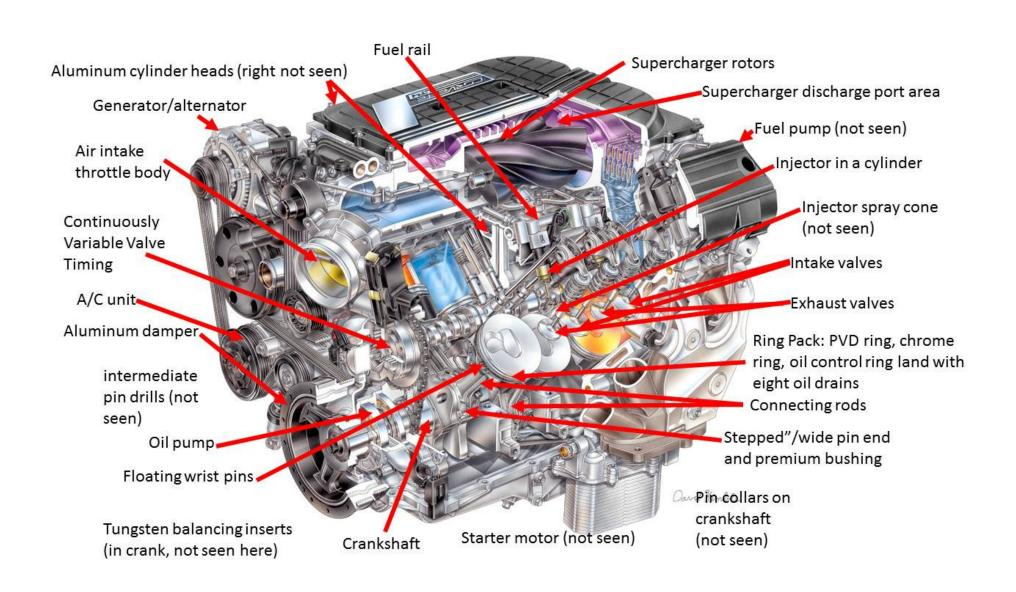
Vehicle Parts Identification and Body Construction

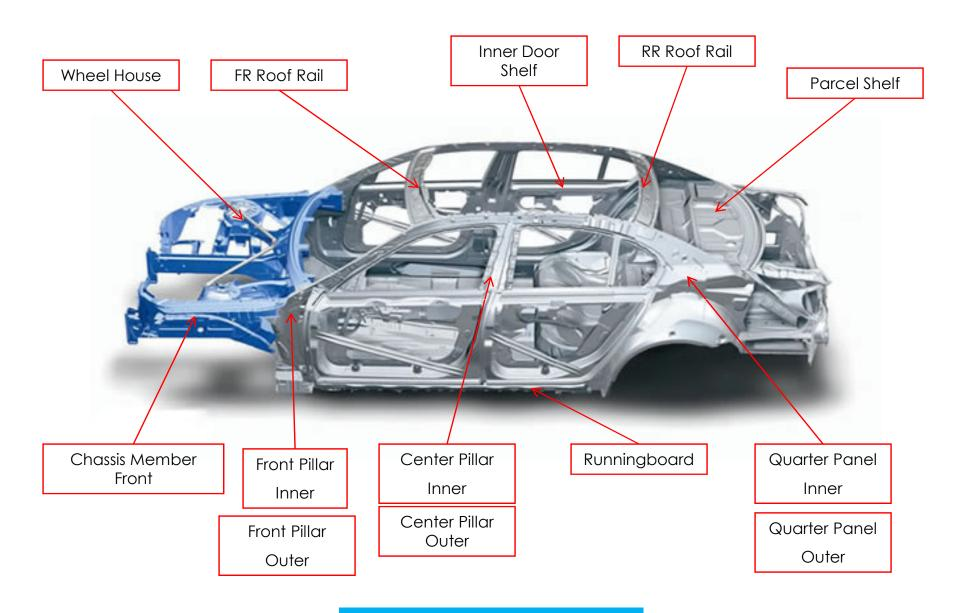


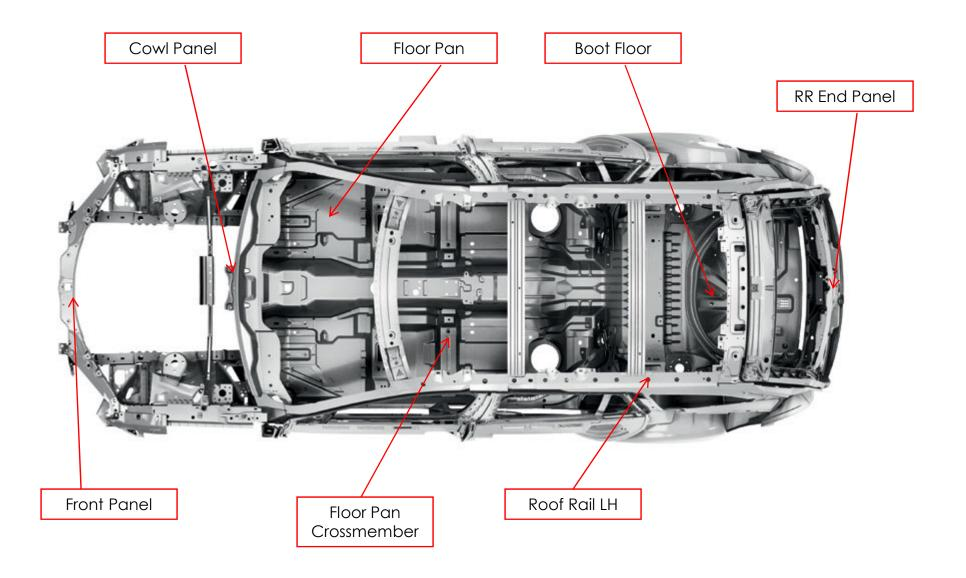


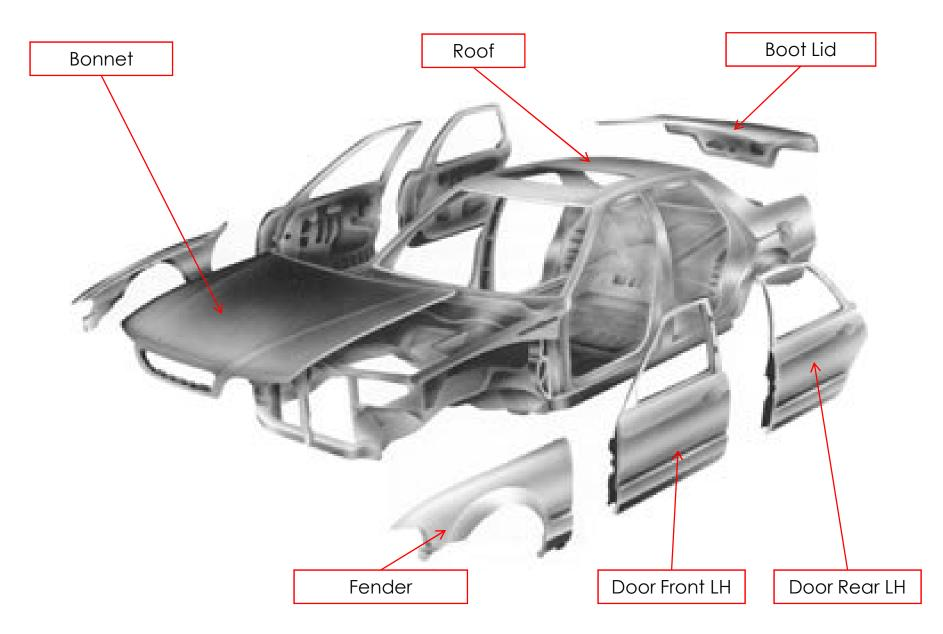




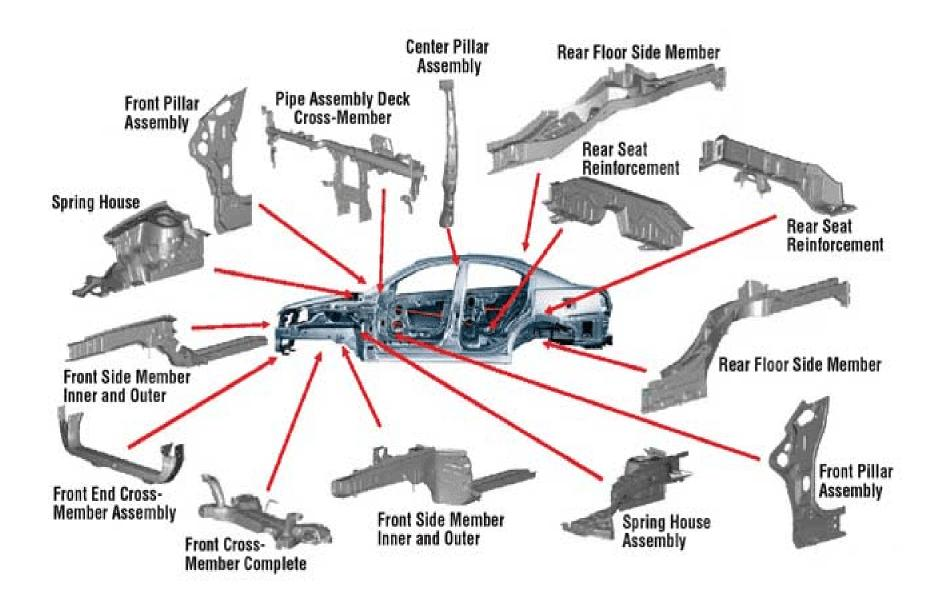








Completed 30-Nov 2015



VEHICLE DESIGN









Completed 30-Nov 2015

Body Frame Styles

Three (3) main types....

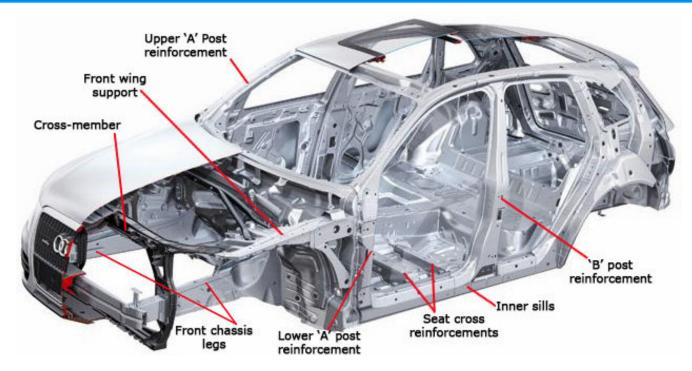
- 1. Unibody (Monoque)
- Body-over-Frame (BOF) or Full Frame
- 3. Space Frame



UNIBODY CONSTRUCTION



Unibody Construction

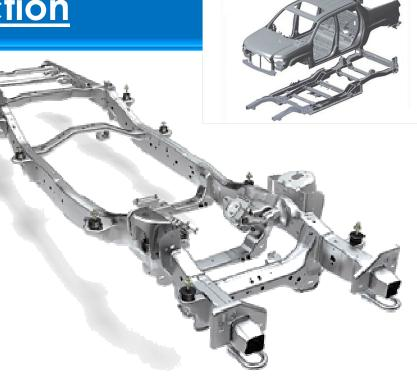


Unibody (*Monocoque*) construction welds major body panels together to form the frame for attaching the engine, drive train, suspension, and other parts. This type of construction is commonly used on cars.

Body-over-Frame Construction

With body-over-frame construction, a thick gauge steel frame provides the foundation for holding other parts. This type of construction is commonly used on large trucks and SUVs.

Two very different methods used to construct modern vehicles: unibody and body-over-frame construction







Introducing the Ultra Light Commercial Vehicle (Short Version).mp4

FULL FRAME (4X)

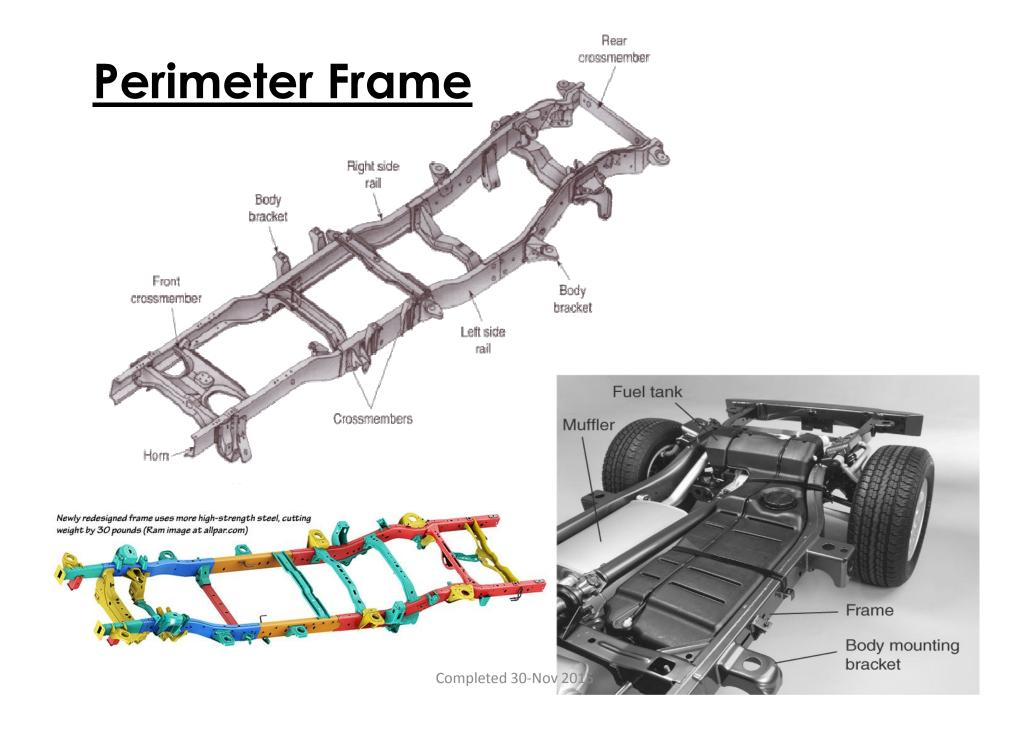













Space Frame Construction







Space Frame construction make up a small percentage of vehicle constructions – fibreglass, aluminium, etc. These frames are used for high performance cars such Ferrari, Lotus, race cars


Engine Locations, Drivelines continue

- Rear-engine, rear-wheel drive (RRD) has engine in back
 - Transaxle transfers power to rear drive wheels
- All-wheel drive uses two differentials for all wheels
- Front-engine, rear-wheel drive (RWD) has engine in front and drive axel in rear



Types of Vehicle Sizes

- Compact car is smallest body classification
 - Normally uses a 4-cylinder engine
 - Lightweight, gets the highest fuel kilometer
- Intermediate car is medium in size
 - Uses a 4-, 6- or 8-cylinder engine
 - Usually has a unibody construction



- Full-size car is large, heavy and often has a high performance V8 engine
 - Either unibody or body-over-frame construction

NERGY EFFICIENT VEHICLES (EEV) <u>EEV SPECIFICATION FOR CARS</u>			PAULTAN.ORG
SEGMENT	DESCRIPTION	CURB WEIGHT (KG)	FUEL EFFICIENCY (L/100KM)
А	Micro Car	< 800	4.5
	City Car	801 - 1,000	5.0
В	Super Mini Car	1,001 - 1,250	6.0
С	Small Family Car	1,251 - 1,400	6.5
D	Large Family Car Compact Executive Car	1,401 – 1,550	7.0
E	Executive Car	1,550 - 1,800	9.5
F	Luxury Car	1,801 - 2,050	11.0
J	Large 4x4	2,051 - 2,350	11.5
Others	Others	2,351 - 2,500	12.0



















ed 30-Nov 2015

Classification of Cars



b. Based on body styles

The body is the portion of the vehicle that carries people or luggage.

